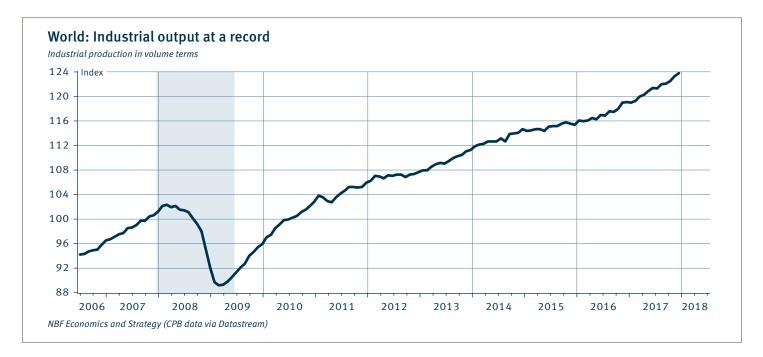
Investment Strategy

World

It's becoming clearer why world GDP growth accelerated sharply last year. The latest data from the CPB showed trade volumes not only reaching a new record but also growing in 2017 at 4.5%, the fastest pace since 2011. Improving trade allowed export powerhouses in both advanced and emerging markets to flourish. Industrial production in the OECD grew at the fastest pace in years, courtesy of the U.S., the Eurozone

and Japan. All in all, we continue to expect the global economy to replicate, if not top, last year's growth print. Slightly tighter monetary policy in some economies are unlikely to derail the ongoing improvement in domestic demand, while exporters should continue to benefit from buoyant world trade. Our forecast for the world economy to grow 3.8% this year assumes that protectionist forces are kept at bay.





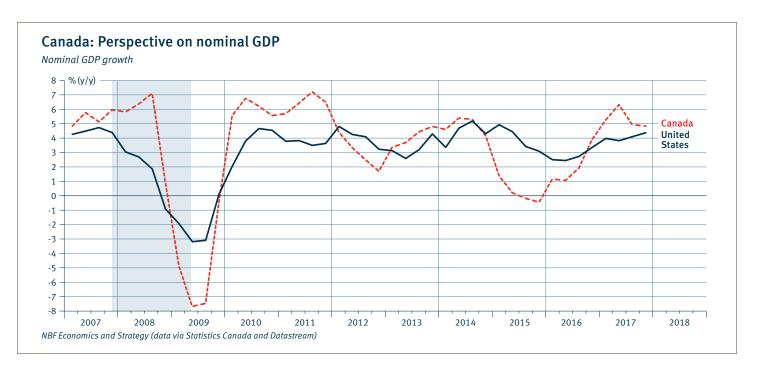
In this issue

World	1
Canada	2
United States	2
Investment Strategy	3
Model Portfolios	4
Forecast	4

Canada

Canada's GDP expanded at an annualized pace of 1.7% in the fourth quarter last year, allowing for a 3% growth print for 2017, the best annual performance in six years. While trade was an expected drag on growth in Q4 due to surging imports, domestic demand provided more than an offset, thanks to gains for consumption, government spending, business investment and residential construction. Consumption found support from solid gains in real disposable incomes, which offset the impact of a rising savings rate. Nominal GDP grew for an eighth consecutive quarter, which will pad government coffers further.

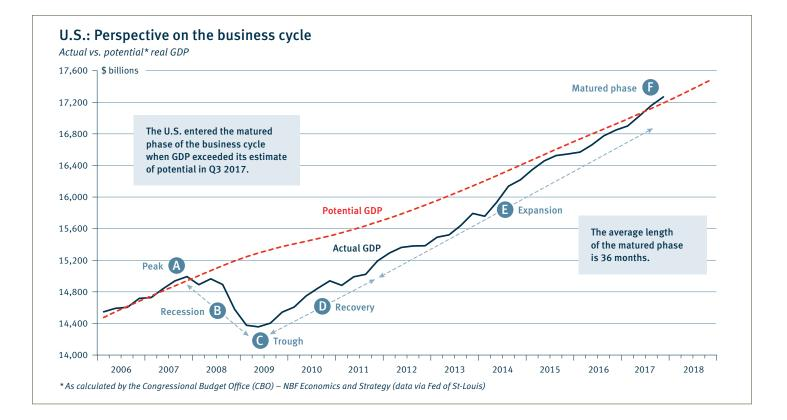
Barring the implementation of protectionist policies stateside, Canadian exporters should enjoy positive spillovers from the recently announced ramp-up in U.S. fiscal stimulus. Domestic demand will also find support as business investment continues to recover, consumers enjoy higher incomes—courtesy of housing wealth effects and a strong labour market—and provincial governments ramp up spending ahead of elections in Ontario and Quebec. Rising inflation pressures should prompt the Bank of Canada to raise interest rates further, although the extent of monetary tightening will depend on the outcome of NAFTA negotiations.



United States

As if tax cuts were not enough, the U.S. Congress opted for another dose of fiscal stimulus, this time by increasing spending caps. We estimate the extra spending will boost growth by a little less than half a percentage point, which explains upgrades to our U.S. GDP growth forecast to 2.8% in 2018. The budget deficit, which is now projected to soar next year past US\$1 trillion (more than 5% of GDP), will have

to be addressed down the road. If recent developments in the bond market are any indication, a larger U.S. budget shortfall could prompt investors to demand even higher yields on U.S. Treasuries at a time when, according to the Congressional Budget Office estimates, the output gap is positive for the first time in a decade — meaning there is no excess slack left in the economy.



Investment Strategy

The U.S. equity market continues its growth momentum set in the previous quarters as employment remains strong, and the manufacturing and services sectors are still solidly in expansion territory. However, inflation is showing signs of accelerating, which increases fears that the Fed will tighten its monetary policy faster than initially expected by investors. This assumption triggered an equity correction in February after multiple quarters of uncanny calm and stability in the asset class. Despite higher realized volatility and political risks coming back to the forefront via protectionist policies, we still favour equities over their fixed-income counterparts as the selloff pushed stock valuations closer to their long-term average, and the economic backdrop is still conducive to earnings growth, which is also enjoying the added benefit of a corporate tax cut in the U.S.

In fixed income specifically, the new Fed Chairman, Jerome Powell, should follow the policy course set by his predecessor and pursue a measured and gradual approach towards future rate hikes. Consequently, as rates are heading higher for "good reasons" — a combination of rising growth prospects tied to an appropriate central bank response — we advise staying underweight in government bonds or investing in short-duration products. We also favour non-traditional or unconstrained fixed-income solutions.

Currency-wise, we believe the U.S. dollar will head lower on the mediumto long-term horizon. It's not so much that we view the currency or the country's economic situation as weak, but that other FX pairs have a better outlook as central banks are shifting their stance towards a more aggressive monetary policy as synchronized growth takes hold. For the Canadian dollar, all eyes are set towards NAFTA negotiations, and the future value of the currency is dependent on political risks as well as the direction of domestic crude oil prices, which are currently trading at a discount caused by reduced export capabilities. There is also uncertainty about the state of the housing sector, which weighs down potential foreign investments to the country. However, most of these developments are now priced-in and we have a neutral view towards the currency for the next quarter. Nevertheless, as the market expects that an agreement on NAFTA will eventually be reached, any failure on that front would send the value of the currency much lower.

Income Portfolio	Asset Class	Minimum/ Maximum	Benchmark	Recommended Weighting	Change from Previous Quarter
Investor Profile: You want to preserve your	Cash equivalents	0% to 20%	5.0%	7.5%	-1.5%
capital or establish a source of periodic income to finance ongoing expenses. You do not find	Fixed income (duration: 5.25 years) ¹	60% to 100%	70.0%	65.0%	0.0%
the stock market very attractive because of its	Canadian equities		8.0%	9.0%	0.5%
volatility, but you are not against the idea of investing a small part of your portfolio in stocks,	U.S. equities	0% to 30%	8.0%	9.0%	0.5%
mainly to counteract the effects of inflation.	Foreign equities		4.0%	4.5%	0.5%
Your tolerance for risk is low.	Alternative investments ²	0% to 20%	5.0%	5.0%	0.0%
Conservative Portfolio					
Investor Profile: On the whole, you want	Cash equivalents	0% to 20%	5.0%	6.5%	-1.5%
your portfolio invested in fixed-income securities. Although you can tolerate limited volatility to	Fixed income (duration: 5.25 years) ¹	45% to 80%	55.0%	50.0%	-0.5%
ensure that your assets will grow, you prefer	Canadian equities		14.0%	15.5%	0.5%
having a portfolio consisting mainly of fixed-income investments for reasons of stability. Your tolerance	U.S. equities	20% to 45%	14.0%	15.5%	1.0%
for risk is low.	Foreign equities		7.0%	7.5%	0.5%
	Alternative investments ²	0% to 20%	5.0%	5.0%	0.0%
Balanced Portfolio					
Investor Profile: You give equal importance	Cash equivalents	0% to 20%	5.0%	6.0%	-2.0%
to achieving growth in your investments and	Fixed income (duration: 5.25 years) ¹	30% to 65%	40.0%	34.0%	-1.5%
receiving income. You can tolerate moderate changes in market value to ensure growth,	Canadian equities		18.0%	20.0%	1.0%
but you prefer having a mix of fixed-income	U.S. equities	30% to 65%	18.0%	20.0%	1.5%
investments and equities, for reasons of stability.	Foreign equities		9.0%	10.0%	1.0%
	Alternative investments ²	0% to 25%	10.0%	10.0%	0.0%
Growth Portfolio					
Investor Profile: Your main goal is capital growth.	Cash equivalents	0% to 25%	5.0%	6.0%	-1.0%
Although you can tolerate greater volatility in order to increase the value of your assets, you are not	Fixed income (duration: 5.25 years) ¹	20% to 45%	30.0%	25.0%	-1.0%
prepared to invest your entire portfolio in stocks.	Canadian equities		22.0%	23.5%	0.5%
Your tolerance for risk is high.	U.S. equities	40% to 75%	22.0%	23.5%	1.0%
	Foreign equities		11.0%	12.0%	0.5%
	Alternative investments ²	0% to 25%	10.0%	10.0%	0.0%
Maximum Growth Portfolio					
Investor Profile: You want to maximize the	Cash equivalents	0% to 30%	5.0%	5.5%	-1.0%
eventual return on your capital by investing	Fixed income (duration: 5.25 years) ¹	0% to 30%	15.0%	10.5%	-1.0%
all or most of your portfolio in the stock market. In doing so, you accept higher volatility of	Canadian equities		26.0%	27.5%	0.5%
your investment returns in the hope that these returns will ultimately be higher. Your tolerance	U.S. equities	55% to 100%	26.0%	27.5%	1.0%
for risk is high.	Foreign equities		13.0%	14.0%	0.5%
	Alternative investments ²	0% to 30%	15.0%	15.0%	0.0%

1 FTSE TMX Canada Universe Index

MODEL PORTFOLIOS

2 Includes Hedge funds, global infrastructure and gold

				Forecast			June 2018		December 2018		December 2019	
		2016	2017	2018	2019		Canada	U.S.	Canada	U.S.	Canada	U.S.
FORECAST	Gross Dom	estic Proc	luct %			Rate %						
	Canada	1.4	3.0	2.6	1.8	Short-term rates (T-Bills, 91-Day)	1.46	1.60	1.88	2.10	2.21	2.85
	U.S.	1.5	2.3	2.8	2.3							
	Inflation %					10-year bond yields	2.51	2.97	2.68	3.17	3.05	3.38
	Canada	1.4	1.6	2.3	2.1	30-year bond yields	2.60	3.19	2.74	3.36	3.08	3.52
	U.S.	1.3	2.1	2.5	2.3	Canadian dollar	US\$	0.80	US\$	0.83	US\$	0.82

National Bank Financial Wealth Management is a trademark used by National Bank Financial Inc. (NBF Inc.). NBF Inc. is an indirect wholly-owned subsidiary of National Bank of Canada. National Bank of Canada is a public company listed on the Toronto Stock Exchange (TSX: NA). The particulars contained herein were obtained from sources we believe to be reliable, but are not guaranteed by us and may be incomplete. The opinions expressed are based upon our analysis and interpretation of these particulars and are not to be construed as a solicitation or offer to buy or sell the securities that may be mentioned herein. National Bank Financial may act as financial advisor, fiscal agent or underwriter for certain companies mentioned herein and may receive remuneration for its services. National Bank Financial and/or its officers, directors, representatives or associates may have a position in the securities mentioned herein and may make purchases and/or sales of these securities from time to time on the open market or otherwise. National Bank Financial is a member of the Canadian Investor Protection Fund (CIPF).



