Large Cap Dividend Growth Portfolio March 31, 2020

Portfolio Manager:

Jim Van Vliet, Senior Investment Advisor

2019 Awards of Excellence

Portfolio Management Excellence National Winner

#3000 – 475 Howe Street Vancouver, B.C. V6C 2B3

Tel.: 604-742-2129

Toll Free: 1-888-233-0833
E-mail: jim.vanvliet@nbc.ca
Website: www.jimvanvliet.com

Basket Investment Strategy

The portfolio is invested primarily in low volatility, dividend-paying equities, with a history of dividend growth, in addition to earnings growth. The portfolio's mandate is to be primarily invested in Canada, but may also hold some U.S. and International stocks.

Top 10 Holdings

| Issuer | Sector | % |
|------------------------------|------------------|------|
| THOMSON REUTERS CORP- NEW | Industrials | 5.5% |
| PEPSICO INC | Consumer staples | 5.4% |
| CANADIAN NATIONAL RAILWAY | Industrials | 5.3% |
| ACCENTURE PLC CL-A | Technology | 5.3% |
| METRO INC | Consumer staples | 5.2% |
| ABBOTT LABORATORIES | Health care | 5.1% |
| HONEYWELL INTL INC | Industrials | 4.7% |
| NORTHLAND POWER INC | Utilities | 4.7% |
| ABBVIE INC | Health care | 4.7% |
| ROYAL BANK OF CANADA | Financials | 4.4% |

Performance:

| Portfolio Performance | | | | | | | |
|--------------------------|------------|-------------|-----------|------------|------------|---------------------|--|
| | 1 Month | 3 Months | 1 Year | 3 Years | 5 Years | Since Inception* | |
| Portfolio Performance | -12.1% | -14.7% | -7.1% | 1.1% | 4.6% | 9.2% | |
| Benchmark | -17.4% | -20.9% | -14.2% | -1.9% | 0.9% | 5.1% | |

*Annualized return. Portfolio inception date is June 1, 2012

Value of Portfolio March 31, 2020

\$87,803.77

Fees: Returns presented are gross of fees.

Source:

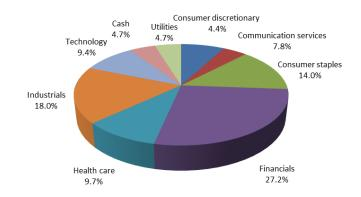
Index performance information from Morningstar Canada. Indices are shown for comparison purpose only.

Composition of the benchmark:

Benchmark is the TSX Total Return

Basket Geographical Breakdown

The Portfolio is comprised of 67% Canadian Equities, 23% US Equities, and 5% International Equities.

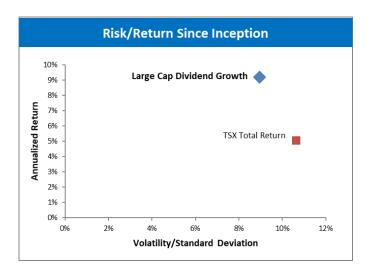


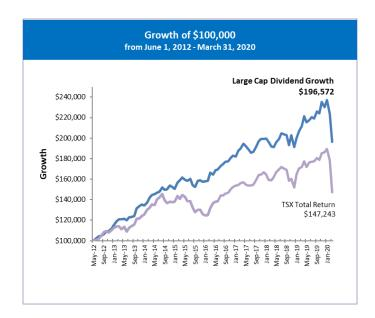


Performance Data

The average dividend increase for stocks in the portfolio over the past 12 months is 9.6%.

Since inception, the Basket has experienced 15.7% less volatility, while delivering 80.5% better performance than the benchmark (TSX).





Transactions Performed During the First Quarter of 2020

| BUY / SELL | Description | Price |
|---------------|-----------------------|------------|
| BUY | PURPOSE HIGH INTEREST | 50.05 C\$ |
| SELL | CAE INC | 40.33 C\$ |
| BUY | GILDAN ACTIVEWEAR | 39.68 US\$ |

Portfolio Manager's Comments

Our focus on companies with highly visible and steady growth, as well as strong and increasing dividends continued to be rewarded this year with excellent downside protection combined with low volatility.

Year to date, 54% of the companies in the current portfolio increased their dividends.

This adds up to solid, risk-adjusted total returns derived from steady growth in our underlying companies combined with an average current dividend yield of approximately 3.9%.

We are optimistic that our discipline of quality, valuebased stock selection should continue to provide superior risk-adjusted performance for investors.

Who is this Investment for?

This Basket is suitable for investors who:

- want to add a growth component to their portfolio.
- want to receive dividend income.
- are willing to tolerate a moderate level of risk.

I have prepared this commentary to give you my thoughts on various financial aspects and considerations. This commentary reflects my opinion alone and may not reflect the views of National Bank Financial Group. In expressing these opinions, I bring my best judgement and professional experience from the perspective of someone who surveys a broad range of investments. Therefore, this report should be viewed as a reflection of my informed opinions rather than analyses produced by the Research Department of National Bank Financial. •National Bank Financial - Wealth Management (NBFWM) is a division of National Bank Financial Inc. (NBF Inc.), as well as a trademark owned by National Bank of Canada (NBC) that is used under license by NBF Inc. NBF Inc. is a member of the Investment Industry Regulatory Organization of Canada (IIROC) and the Canadian Investor Protection Fund (CIPF), and is a wholly-owned subsidiary of NBC, a public company listed on the Toronto Stock Exchange (TSX: NA)."